1512 S BATAVIA AVENUE GENEVA, IL 60134 630-232-0104

Test Report

www.riverbankacoustics.com

FOUNDED 1918 BY WALLACE CLEMENT SABINE

Sound Absorption RALTM-A22-480

Page 1 of 7

SPONSOR: ezoBord

Mississauga, Ontario, Canada

CONDUCTED: 2022-11-03

ON: ezoBord 12mm

TEST METHODOLOGY

Riverbank Acoustical LaboratoriesTM is accredited by the U.S. Department of Commerce, National Institute of Standards and Technology (NIST) under the National Voluntary Laboratory Accreditation Program (NVLAP) as an ISO 17025:2017 Laboratory (NVLAP Lab Code: 100227-0) and for this test procedure. The test reported in this document conformed explicitly with ASTM C423-22: "Standard Test Method for Sound Absorption and Sound Absorption Coefficients by the Reverberation Room Method." The specimen mounting was performed according to ASTM E795-16: "Standard Practices for Mounting Test Specimens During Sound Absorption Tests." A description of the measurement procedure and room specifications are available upon request. The results presented in this report apply to the sample as received from the test sponsor.

INFORMATION PROVIDED BY SPONSOR

The test specimen was designated by the sponsor as ezoBord 12mm. The following nominal product information was provided by the sponsor prior to testing. The accuracy of such sponsor-provided information can affect the validity of the test results.

Product Under Test

Product Name: ezoBord 12 mm

Manufacturer: ezoBord

SPECIMEN MEASUREMENTS & TEST CONDITIONS

Through a full external visual inspection performed on the test specimen, Riverbank personnel verified the following information:

Test Specimen

Dimensions: 2 panels @ 1219 mm (48 in.) by 2743 mm (108 in.)

Thickness: 12.47 mm (0.491 in.) Overall Weight: 12.47 kg (27.5 lbs) Mass per Unit Volume: 150 kg/m³ (9.33 lbs/ft³)



® RIVERBANK ACOUSTICAL LABORATORIES IS ACCREDITED BY NVLAP (LAB CODE 100227-0) FOR ACOUSTICAL TESTING SERVICES IN ACCORDANCE WITH ISO/IEC 17025:2017 AND FOR THIS PROCEDURE. THIS REPORT MUST NOT BE USED BY THE CLIENT TO CLAIM PRODUCT CERTIFICATION, APPROVAL, OR ENDORSEMENT BY RAL, NVLAP, NIST, OR ANY AGENCY OF THE U.S. GOVERNMENT.

THIS REPORT SHALL NOT BE MODIFIED WITHOUT THE WRITTEN APPROVAL OF RAL. THE RESULTS REPORTED APPLY ONLY TO THE SPECIFIC SAMPLE SUBMITTED FOR TESTING; RAL ASSUMES NO RESPONSIBILITY FOR THE PERFORMANCE OF ANY OTHER SAMPLE.

1512 S BATAVIA AVENUE GENEVA, IL 60134 630-232-0104

Test Report

www.riverbankacoustics.com

FOUNDED 1918 BY WALLACE CLEMENT SABINE

Page 2 of 7

ezoBord 2022-11-03

Physical Measurements (per object)

Dimensions: 1.22 m (48.0 in) wide by 2.74 m (108.0 in) long

Thickness: 0.01 m (0.491 in) Weight: 6.24 kg (13.75 lbs)

Test Environment

Room Volume: 291.98 m³

Temperature: $21.7 \,^{\circ}\text{C} \pm 0.1 \,^{\circ}\text{C}$ (Requirement: $\geq 10 \,^{\circ}\text{C}$ and $\leq 5 \,^{\circ}\text{C}$ change) $56.5 \% \pm 1.0 \%$ (Requirement: $\geq 40 \%$ and $\leq 5 \%$ change) Relative Humidity:

Barometric Pressure: 99.0 kPa (Requirement not defined)

Each sound absorbing object had an exposed surface area of 6.69 m² (72 ft²). The total exposed surface area of all sound-absorbing objects was 13.4 m² (144 ft²). The array of objects covered 7.11 m² (76.5 ft²) of the horizontal test surface (total treated area).

MOUNTING METHOD

Type J Mounting: The specimen is an array of 2 spaced sound absorbing objects standing upright on the horizontal test surface and supported by cables. This approximates the mounting method of a typical installation. The objects were evenly distributed in a single row, spaced 152 mm (6 in.) apart.



1512 S BATAVIA AVENUE GENEVA, IL 60134 630-232-0104

Test Report

www.riverbankacoustics.com

FOUNDED 1918 BY WALLACE CLEMENT SABINE

Page 3 of 7

ezoBord 2022-11-03



Figure 1 – Specimen mounted in test chamber



Figure 2 – Detail of specimen material



® RIVERBANK ACOUSTICAL LABORATORIES IS ACCREDITED BY NVLAP (LAB CODE 100227-0) FOR ACOUSTICAL TESTING SERVICES IN ACCORDANCE WITH ISO/IEC 17025:2017 AND FOR THIS PROCEDURE. THIS REPORT MUST NOT BE USED BY THE CLIENT TO CLAIM PRODUCT CERTIFICATION, APPROVAL, OR ENDORSEMENT BY RAL, NVLAP, NIST, OR ANY AGENCY OF THE U.S. GOVERNMENT. THIS REPORT SHALL NOT BE MODIFIED WITHOUT THE WRITTEN APPROVAL OF RAL. THE RESULTS REPORTED APPLY ONLY TO THE SPECIFIC SAMPLE SUBMITTED FOR TESTING; RAL ASSUMES NO RESPONSIBILITY FOR THE PERFORMANCE OF ANY OTHER SAMPLE.

1512 S BATAVIA AVENUE GENEVA, IL 60134 630-232-0104

Test Report

www.riverbankacoustics.com

FOUNDED 1918 BY WALLACE CLEMENT SABINE

RALTM-A22-480
Page 4 of 7

ezoBord 2022-11-03

TEST RESULTS

Note: There is currently no standardized method for calculating Absorption Coefficients from spaced object absorbers. The sound absorption performance of spaced object absorbers should not be compared directly with specimens tested as a single rectangular area (e.g. mounting types A, E, etc.).

1/3 Octave Center Frequency	Total Absorption		Absorption per Object		
(Hz)	(m^2)	(Sabins)	(m ² /Object)	(Sabins / Object)	
100	2.46	26.47	1.23	13.24	
** 125	2.47	26.61	1.24	13.30	
160	3.01	32.45	1.51	16.22	
200	3.42	36.82	1.71	18.41	
** 250	3.71	39.89	1.85	19.95	
315	3.96	42.59	1.98	21.29	
400	4.30	46.24	2.15	23.12	
** 500	4.70	50.64	2.35	25.32	
630	5.01	53.97	2.51	26.99	
800	5.48	59.03	2.74	29.51	
** 1000	6.18	66.47	3.09	33.23	
1250	6.63	71.35	3.31	35.67	
1600	7.16	77.12	3.58	38.56	
** 2000	7.58	81.55	3.79	40.77	
2500	8.01	86.22	4.01	43.11	
3150	8.25	88.83	4.13	44.42	
** 4000	8.55	91.99	4.27	46.00	
5000	8.88	95.58	4.44	47.79	

Tested by

Marc Sciaky

Senior Experimentalist

Report by

Keith Kimberling

Test Engineer

Approved by

Eric P. Wolfram

Laboratory Manager



® RIVERBANK ACOUSTICAL LABORATORIES IS ACCREDITED BY NYLAP (LAB CODE 100227-0) FOR ACOUSTICAL TESTING SERVICES IN ACCORDANCE WITH ISO/IEC 17025:2017 AND FOR THIS PROCEDURE. THIS REPORT MUST NOT BE USED BY THE CLIENT TO CLAIM PRODUCT CERTIFICATION, APPROVAL, OR ENDORSEMENT BY RAL, NYLAP, NIST, OR ANY AGENCY OF THE U.S. GOVERNMENT. THIS REPORT SHALL NOT BE MODIFIED WITHOUT THE WRITTEN APPROVAL OF RAL. THE RESULTS REPORTED APPLY ONLY TO THE

SPECIFIC SAMPLE SUBMITTED FOR TESTING; RAL ASSUMES NO RESPONSIBILITY FOR THE PERFORMANCE OF ANY OTHER SAMPLE.

1512 S BATAVIA AVENUE GENEVA, IL 60134 630-232-0104

Test Report

www.riverbankacoustics.com

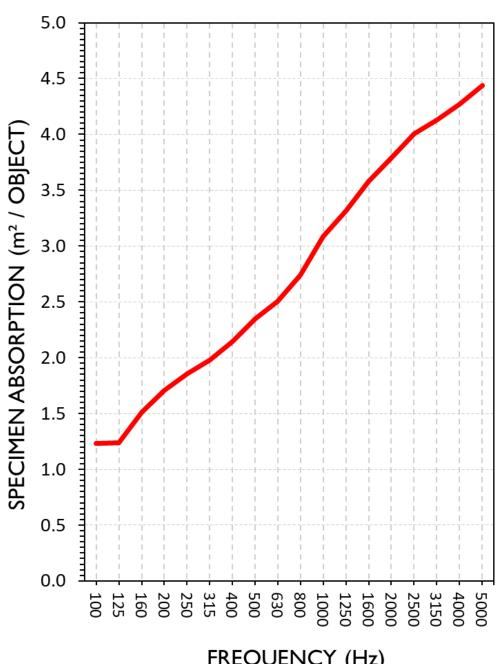
FOUNDED 1918 BY WALLACE CLEMENT SABINE

RALTM-A22-480 Page 5 of 7

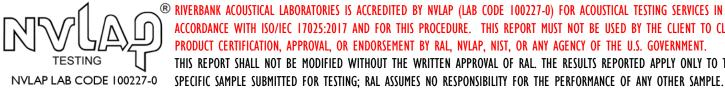
ezoBord 2022-11-03

SOUND ABSORPTION REPORT

ezoBord I2mm



FREQUENCY (Hz)



® RIVERBANK ACOUSTICAL LABORATORIES IS ACCREDITED BY NVLAP (LAB CODE 100227-0) FOR ACOUSTICAL TESTING SERVICES IN ACCORDANCE WITH ISO/IEC 17025:2017 AND FOR THIS PROCEDURE. THIS REPORT MUST NOT BE USED BY THE CLIENT TO CLAIM PRODUCT CERTIFICATION, APPROVAL, OR ENDORSEMENT BY RAL, NVLAP, NIST, OR ANY AGENCY OF THE U.S. GOVERNMENT. THIS REPORT SHALL NOT BE MODIFIED WITHOUT THE WRITTEN APPROVAL OF RAL. THE RESULTS REPORTED APPLY ONLY TO THE

1512 S BATAVIA AVENUE GENEVA, IL 60134 630-232-0104

Test Report

www.riverbankacoustics.com

FOUNDED 1918 BY WALLACE CLEMENT SABINE

Page 6 of 7

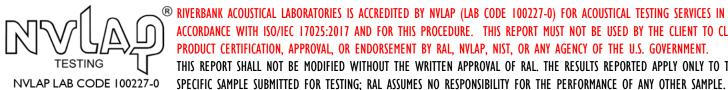
ezoBord 2022-11-03

APPENDIX A: Extended Frequency Range Data

Specimen: ezoBord 12mm (See Full Report)

The following non-accredited data were obtained in accordance with ASTM C423-22, but extend beyond the defined frequency range of 100Hz to 5,000Hz. These unofficial results are representative of the RAL test environment only and intended for research & comparison purposes.

1/3 Octave Band Center Frequency	Total Absorption		Absorption per Object		
(Hz)	(m^2)	(Sabins)	(m ² /Object)	(Sabins / Object)	
31.5	-0.24	-2.55	-0.12	-1.28	
40	2.45	26.41	1.23	13.20	
50	2.64	28.40	1.32	14.20	
63	2.05	22.10	1.03	11.05	
80	1.16	12.47	0.58	6.23	
100	2.46	26.47	1.23	13.24	
125	2.47	26.61	1.24	13.30	
160	3.01	32.45	1.51	16.22	
200	3.42	36.82	1.71	18.41	
250	3.71	39.89	1.85	19.95	
315	3.96	42.59	1.98	21.29	
400	4.30	46.24	2.15	23.12	
500	4.70	50.64	2.35	25.32	
630	5.01	53.97	2.51	26.99	
800	5.48	59.03	2.74	29.51	
1000	6.18	66.47	3.09	33.23	
1250	6.63	71.35	3.31	35.67	
1600	7.16	77.12	3.58	38.56	
2000	7.58	81.55	3.79	40.77	
2500	8.01	86.22	4.01	43.11	
3150	8.25	88.83	4.13	44.42	
4000	8.55	91.99	4.27	46.00	
5000	8.88	95.58	4.44	47.79	
6300	9.27	99.80	4.64	49.90	
8000	9.54	102.69	4.77	51.34	
10000	10.00	107.67	5.00	53.84	
12500	9.84	105.87	4.92	52.93	



® RIVERBANK ACOUSTICAL LABORATORIES IS ACCREDITED BY NVLAP (LAB CODE 100227-0) FOR ACOUSTICAL TESTING SERVICES IN ACCORDANCE WITH ISO/IEC 17025:2017 AND FOR THIS PROCEDURE. THIS REPORT MUST NOT BE USED BY THE CLIENT TO CLAIM PRODUCT CERTIFICATION, APPROVAL, OR ENDORSEMENT BY RAL, NVLAP, NIST, OR ANY AGENCY OF THE U.S. GOVERNMENT. THIS REPORT SHALL NOT BE MODIFIED WITHOUT THE WRITTEN APPROVAL OF RAL. THE RESULTS REPORTED APPLY ONLY TO THE

1512 S BATAVIA AVENUE GENEVA, IL 60134 630-232-0104

Test Report

www.riverbankacoustics.com

FOUNDED 1918 BY WALLACE CLEMENT SABINE

RALTM-A22-480
Page 7 of 7

ezoBord 2022-11-03

APPENDIX B: Instruments of Traceability

Specimen: ezoBord 12mm (See Full Report)

		Serial	Date of	Calibration
Description	Model	<u>Number</u>	Certification	Due
System 1	Type 3160-A-042	3160- 106968	2022-07-12	2023-07-12
Bruel & Kjaer Mic And Preamp C	Type 4943-B-001	2311439	2022-05-02	2023-05-02
Bruel & Kjaer Pistonphone	Type 4228	2781248	2022-07-22	2023-07-22
EXTECH Hygro 959	SD700	A099959	2022-03-22	2023-03-22

APPENDIX C: Revisions to Original Test Report

Specimen: ezoBord 12mm (See Full Report)

<u>Date</u> <u>Revision</u>

2022-11-09 Original report issued

END





Riverbank Acoustical Laboratories 1512 S. Batavia Ave. Geneva, IL 60134-3302

Tel: 630-232-0104 Fax: 630-232-0138

Email: RAL@riverbankacoustics.com

Report Referenced: RALTM-A22-480

Page 1 of 3

SPONSOR: ezoBord

Mississauga, Ontario, Canada

CONDUCTED: 2022-11-03

ON: ezoBord 12mm (See Full Test Report for Details)

Appendix D to ASTM C423 Sound Absorption Test

Non-standard calculation of equivalent NRC Rating and Absorption Coefficients from spaced absorbers

At this time, ASTM C423 does not provide a standard method for determining absorption coefficients of spaced object absorbers. Tests of a set of sound absorbing objects spaced apart from each other will yield higher absorption rates than a specimen joined together as a single patch (A-Mount or E-Mount). For this reason it is unfair to provide NRC or absorption coefficient ratings for specimens that consist of a spaced set of absorbers. Despite this, the architectural industry has expressed great demand for a simple "single number" rating for these treatments. Likewise, acoustical consultants desire equivalent absorption coefficient data for use in acoustical modeling software. The following is an attempt to appease these demands until ASTM develops a standard method for calculation. Several alternate non-standard calculation methods are provided. Riverbank Acoustical Laboratories prefers method 1. Rating titles for these methods are prepended with the word "Apparent". These rating names and their associated acronyms are provided by RAL and shall not be misconstrued as originating from any current standard.

Method 1) Apparent Sound Absorption Coefficient calculated from extended test specimen envelope

The total sound absorption yielded by the specimen is divided by the surface area of the test surface covered by the suspended objects, including intermediate spaces, with additional added area to allow theoretical extrapolation for larger arrays. In this case, the envelope and extended envelope areas are based on the vertical plane parallel to the large panel faces. The object rigging covered 7.11 m² (76.5 ft²) of horizontal test surface area. With an extra 152 mm (6 in.) of width to account for the space between the tested array and what would be the next objects in a larger array, the total covered surface area comes to 7.53 m² (81 ft²). Apparent sound absorption coefficients, and subsequently the Apparent Noise Reduction Coefficient (A*NRC) and Apparent Sound Absorption Average (A*SAA) ratings, are calculated using this surface area based on the methods described in ASTM C423-22. This may be the most accurate method for comparing object arrays to ceiling tile products. The apparent sound absorption coefficient data can be assigned to a single horizontal surface or plane in acoustical modeling software for approximation of object array performance. Such approximations rely on the assumptions that object spacing is similar to that of the tested array across the entire surface, that gaps are negligibly small between adjacent rows of objects if the test specimen consists of a single row, and that the installation occurs over a perfectly reflective surface material.

Method 2) Apparent Sound Absorption Coefficient calculated from total exposed surface area of specimen

The total sound absorption yielded by the specimen is divided by the total surface area of all exposed specimen faces (6.69 m² (72 ft²) per object x 2 objects = 13.4 m² (144 ft²) total surface area). In this case, the area is calculated from only the two large faces on either side of each panel, similar to the calculation method for a Type K mounting (Office Screen) as described in ASTM C423. Apparent sound absorption coefficients, and subsequently the Apparent Noise Reduction Coefficient (A*NRC) and Apparent Sound Absorption Average (A*SAA) ratings, are calculated using this surface area based on the methods described in ASTM C423. This method shows the actual absorption occurring at the exposed surfaces but does not provide a fair comparison with materials mounted as a uniform patch (in A-mount or E-mount).



Riverbank Acoustical Laboratories 1512 S. Batavia Ave. Geneva, IL 60134-3302

Tel: 630-232-0104 Fax: 630-232-0138

Email: RAL@riverbankacoustics.com

ezoBord 2022-11-03

Report Referenced: RALTM-A22-480
Page 2 of 3

Appendix D (continued)

Method 3) Apparent Sound Absorption Coefficient calculated from one face per object

The total sound absorption yielded by the specimen is divided by the surface area of one side of one large face for each object in the specimen (3.34 m² (36 ft²) per object x 2 objects = 6.69 m² (72 ft²) total surface area). Apparent sound absorption coefficients, and subsequently the Apparent Noise Reduction Coefficient (A*NRC) and Apparent Sound Absorption Average (A*SAA) ratings, are calculated using this surface area based on the methods described in ASTM C423-22. This method is favored by some material manufacturers since it yields very high NRC figures, but does not provide a fair comparison with other ceiling tile or wall panel products. Riverbank Acoustical Laboratories recommends that results obtained from this method be used for research and comparison purposes only; such results should not be used for marketed claims of product performance.

Method 4) Apparent Sound Absorption Coefficient calculated from specimen envelope without extension

The total sound absorption yielded by the specimen is divided by the rectangular test surface area covered by the suspended objects, including intermediate spaces. In this case, the envelope and extended envelope areas are based on the vertical plane parallel to the large panel faces. The object rigging covered 7.11 m² (76.5 ft²) of horizontal test surface area. Apparent sound absorption coefficients, and subsequently the Apparent Noise Reduction Coefficient (A*NRC) and Apparent Sound Absorption Average (A*SAA) ratings, are calculated using this surface area based on the methods described in ASTM C423. While similar in concept to Method 1, attempting to model any array larger than the tested specimen using these results would imply instances of adjacent objects with zero spacing scattered throughout the extrapolated array. Riverbank Acoustical Laboratories recommends that results obtained from this method be used for research and comparison purposes only; such results should not be used for marketed claims of product performance.



Riverbank Acoustical Laboratories 1512 S. Batavia Ave. Geneva, IL 60134-3302

Tel: 630-232-0104 Fax: 630-232-0138

Email: RAL@riverbankacoustics.com

ezoBord 2022-11-03

Report Referenced: <u>RALTM-A22-480</u>

Page 3 of 3

Appendix D: Data

Note: See full test report for details of mounting position, spacing, and configuration, as these parameters greatly affect sound absorption performance.

			Method 1	Method 2	Method 3	Method 4
Specimen Absorption (ft ²)		Apparent	Apparent	Apparent	Apparent	
1 \ /		Abs. Coefficient	Abs. Coefficient	Abs. Coefficient	Abs. Coefficient	
Freq.			From Total	From Total	From One Face	From
(Hz)	Sabins	Sabins /	Coverage Area	Exposed	per Object	Unextended
	Sabins	Object	(81 ft^2)	Surface Area	(72 ft^2)	Envelope Area
	2.55	1.20	0.02	(144 ft ²)	0.04	(76.5 ft^2)
31.5	-2.55	-1.28	-0.03	-0.02	-0.04	-0.03
40	26.41	13.20	0.33	0.18	0.37	0.35
50	28.40	14.20	0.35	0.20	0.39	0.37
63	22.10	11.05	0.27	0.15	0.31	0.29
80	12.47	6.23	0.15	0.09	0.17	0.16
100	26.47	13.24	0.33	0.18	0.37	0.35
125	26.61	13.30	0.33	0.18	0.37	0.35
160	32.45	16.22	0.40	0.23	0.45	0.42
200	36.82	18.41	0.45	0.26	0.51	0.48
250	39.89	19.95	0.49	0.28	0.55	0.52
315	42.59	21.29	0.53	0.30	0.59	0.56
400	46.24	23.12	0.57	0.32	0.64	0.60
500	50.64	25.32	0.63	0.35	0.70	0.66
630	53.97	26.99	0.67	0.37	0.75	0.71
800	59.03	29.51	0.73	0.41	0.82	0.77
1,000	66.47	33.23	0.82	0.46	0.92	0.87
1,250	71.35	35.67	0.88	0.50	0.99	0.93
1,600	77.12	38.56	0.95	0.54	1.07	1.01
2,000	81.55	40.77	1.01	0.57	1.13	1.07
2,500	86.22	43.11	1.06	0.60	1.20	1.13
3,150	88.83	44.42	1.10	0.62	1.23	1.16
4,000	91.99	46.00	1.14	0.64	1.28	1.20
5,000	95.58	47.79	1.18	0.66	1.33	1.25
6,300	99.80	49.90	1.23	0.69	1.39	1.30
8,000	102.69	51.34	1.27	0.71	1.43	1.34
10,000	107.67	53.84	1.33	0.75	1.50	1.41
12,500	105.87	52.93	1.31	0.74	1.47	1.38
,,,,,,,		parent NRC:	0.75	0.40	0.85	0.80
Apparent SAA:		0.73	0.41	0.82	0.78	

Prepared by

Keith Kimberling
Test Engineer